

Honeywell Sensing and Control

CSLA2CD



Actual product appearance may vary.

CSLA Series linear current sensor, 72 A sensed current, sink or source output, through-hole, operates on AC or DC current, bottom mount

Features

- Linear output
- · AC or DC current sensing
- Through-hole design
- Fast response time
- Output voltage isolation from input
- Minimum energy dissipation
- Maximum current limited only by conductor size
- Adjustable performance and built-in temperature compensation assures reliable operation
- · Accurate, low cost sensing
- $\bullet\,$ Operating temperature range -25 °C to 85 °C
- Housing: PBT polyester

Potential Applications

- Variable speed drives
- Overcurrent protection
- Ground fault detectors
- · Current feedback control systems
- Robotics
- UPS and telecommunication power supplies
- Welding power supplies
- Automotive Battery management systems
- Wattmeters

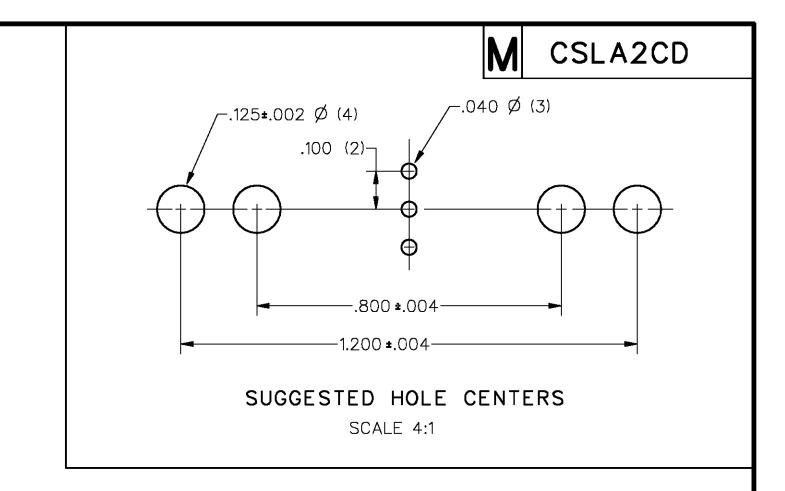
Description

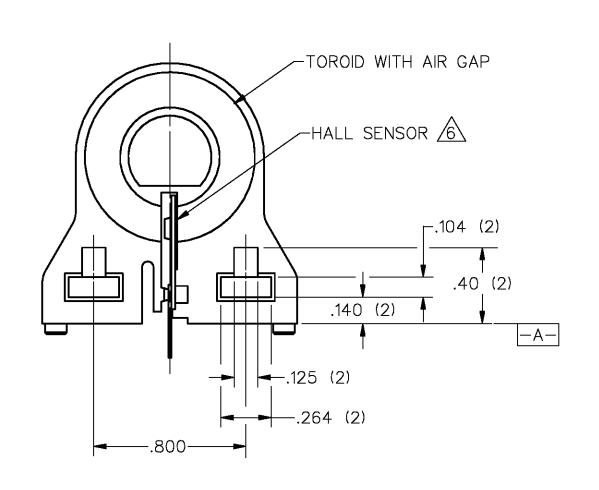
Honeywell CSLA series linear current sensors incorporate our 91SS12-2 and SS94A1 linear output Hall effect transducter (LOHET™). The sensing element is assembled in a printed circuit board mountable housing. This housing is available in four configurations. Normal mounting is with 0.375 inch long 4-40 screw and square nut (not provided) inserted in the housing or a 6-20 self-tapping screw. The combination of the sensor, flux collector, and housing comprises the holder assembly. These sensors are ratiometric.

Product Specifications					
Product Type	Inductive Analog Current Sensor				
Sensed Current Type	ac or dc				
Sensed Current Range	± 72 A				
Package Style	PCB Bottom Mount				
Output Type	Voltage				
Sensitivity	32.7 mV N* ± 3.0 mV N* @ 8 Vdc				
Supply Current	20 mA max.				
Offset Voltage	Vcc/2 ± 2 %				
Supply Voltage	6.0 Vdc to 12.0 Vdc				
Offset Shift (%/ °C)	± 0.02				

Response Time	3 µs	
Operating Temperature Range	-25 °C to 85 °C [-13 °F to 185 °F]	
Storage Temperature Range	-40 °C to 100°C [-40 °F to 212 °F]	
Housing Material	PBT Polyester	
Mounting	PCB on 3 pins	
Pinout Style	3 pin	
Availability	Global	
Comment	* N = Number of Turns	
UNSPSC Code	411121	
UNSPSC Commodity	411121 Transducers	
Series Name	CSLA	

CHARACTERISTICS					
PARAMETER	MIN	TYP	MAX	UNITS	CONDITIONS/REMARKS
SUPPLY VOLTAGE	5.4	8.0	13.2	VOLTS	-25°C TO 85°C
SUPPLY CURRENT		13	20	mA	MAX @ -25°C, TYP @ 25°C, Vs = 8.0V, EXCLUDES LOAD
OUTPUT CURRENT	1			mA	SINKING OR SOURCING
OUTPUT VOLTAGE SWING	(-V)+1.25		(+V)-1.25	VOLTS	MAX CLAMPED @ 9.0 VOLTS MIN
SENSITIVITY	29.7		35.7	mV/NI	$v_s = 8.0 \text{ VOLTS & 25°C } \sqrt{5}$
LINEARITY					DEV FROM STR LINE FROM -I MAX TO +I MAX 1
Vout o Ø NI	.5(Vs)-2%		.5(Vs)+2%	VOLTS	25°C
TEMP ERROR - NULL	02		+.02	%∕°C	-25°C TO 85°C
TEMP ERROR - GAIN	06		+.01	5∕°C	-25°C TO 85°C

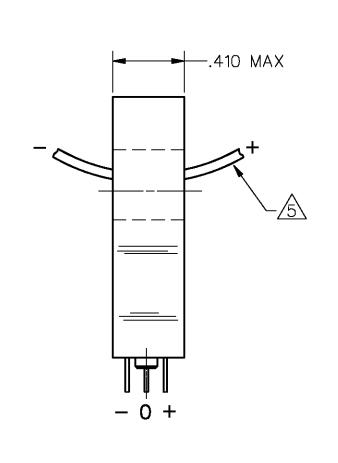


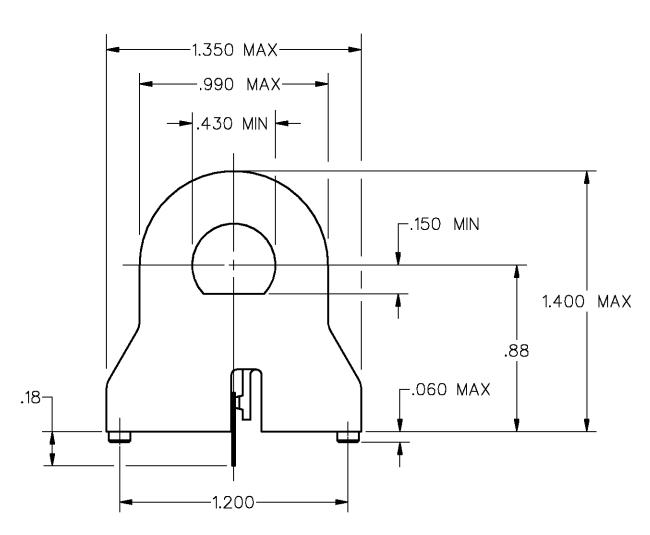


CSLA2CD

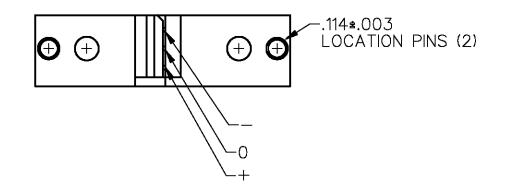
SSUE PRAWING N

REVISIONS
A COA 65790
J A S 17 JUL 89
B CO79248B
K D R 14 AUG 95
C CO95704
DLM 20 MAR 00





- SUGGESTED I MAX FOR LINEAR OPERATION IS 72 AMPS
- 2 RECOMMENDED MOUNTING IS 4-40 SQUARE NUT AND .375 LONG 4-40 SCREW
- 3 CONVENTIONAL CURRENT FLOW IN DIRECTION INDICATED WILL CAUSE AN INCREASE IN OUTPUT VOLTAGE
- 4 THE DEVICE CANNOT BE DAMAGED BY MAGNETIC OVERDRIVE
- 5 AT Vs OTHER THAN 8.0 VOLTS, SENSITIVITY = (NUMBER SHOWN) X Vs/8
- BACKSIDE OF HALL SENSOR IS ELECTRICALLY CONNECTED TO THE "_" TERMINAL





THIS DRAWING COVERS A PROPRIETARY ITEM AND IS THE PROPERTY OF MICRO SWITCH. A DIVISION OF HONEYWELL. THIS DRAWING IS NOT TO BE COPIED OR USED WITHOUT THE APPROVAL OF MICRO SWITCH.

MICRO SWITCH a Honeywell Division FED. MFG. CODE 91929

CURRENT SENSOR

CATALOG LISTING CSLA2CD

DO NOT SCALE PRINT UNLESS OTHERWISE SPECIFIED TOLERANCES ARE ONE PLACE (.0) ± .030 TWO PLACES (.00) $\pm .015$ THREE PLACES (.000) \pm .005 **ANGLES** ± WEIGHT

SCALE 2:1

THIRD ANGLE PROJECTION

MASTER REDUCED